Commercial Stacked Dryers EG2

Metered and Nonmetered

Refer to Page 3 for Model Numbers



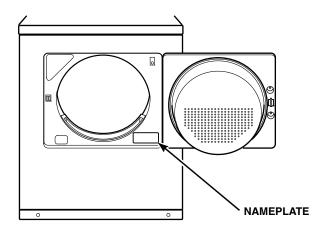
Part No. 506130R5 August 2012

Parts Ordering Information

If literature or replacement parts are required, contact the source from whom the machine was purchased or contact Alliance Laundry Systems at for the name and address of the nearest authorized parts distributor.

Nameplate Location

When calling or writing about your product, be sure to mention model and serial numbers. Model and serial numbers are located on nameplate(s) as shown.



DRY912P_506130

Model Identification

Information in this manual is applicable to these dryer models:

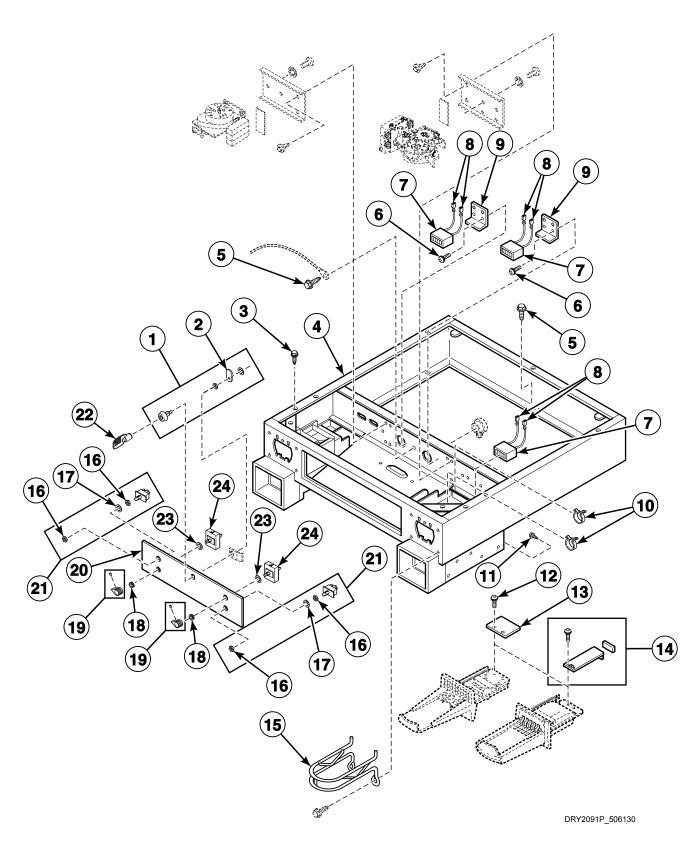
EE5010	EE5121	EG5121-3000	RE6330	RG6390
EE5010-1500	EE5211-1500	EG5121-3058	RE6332	RG6392
EE5010-3000	EE5510	EG5520	RG5190	SE1120-1500
EE5110	EE5510-1500	RE5130	RG5192	SE5130
EE5110-1500	EE5511	RE5132	RG5290	SG5190
EE5110-3000	EG5020	RE5230	RG5292	ZE5110-2802
EE5111	EG5020-3000	RE5232	RG6190	ZE5110-2902
EE5111-1500	EG5120	RE6130	RG6192	ZE5121-1102
EE5111-3000	EG5120-3000	RE6132	RG6192-3000	ZG5121-1102
EE5120-3000	EG5121	RE6232	RG6292	ZG5121-3058



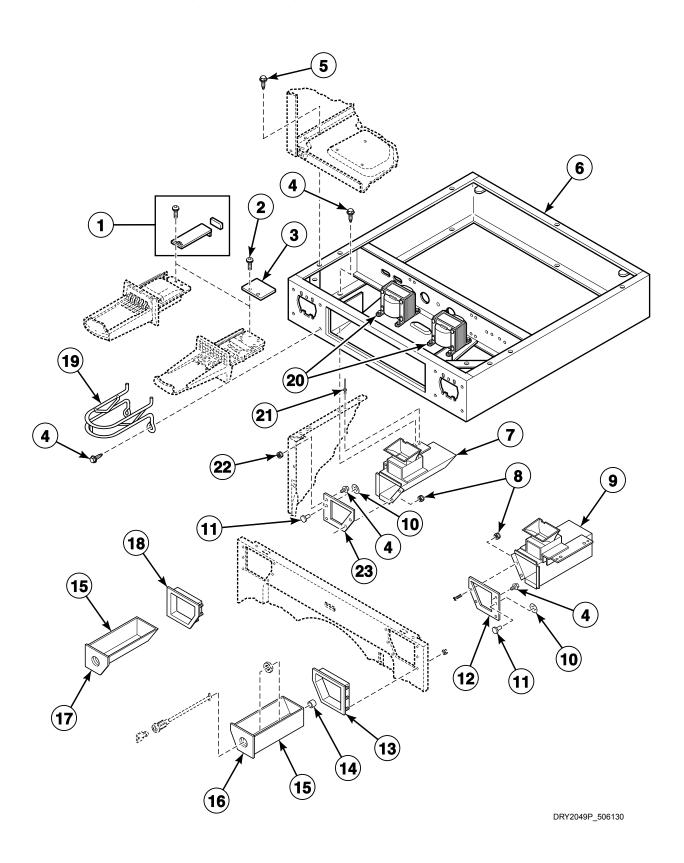
Control Panel, Controls and Cabinet

Metered Models

Models EE5110, EE5110-1500, EE5110-3000, EE5111, EE5111-1500, EE5111-3000, EE5120-3000, EE5121, EE5211-1500, EE5510, EE5510-1500, EE5511, EG5120, EG5120-3000, EG5121, EG5121-3000, EG5121-3058, EG5520, RE6130, RE6132, RG6190, RG6192, RG6192-3000, ZE5110-2802, ZE5110-2902, ZE5121-1102, ZG5121-1102 and ZG5121-3058

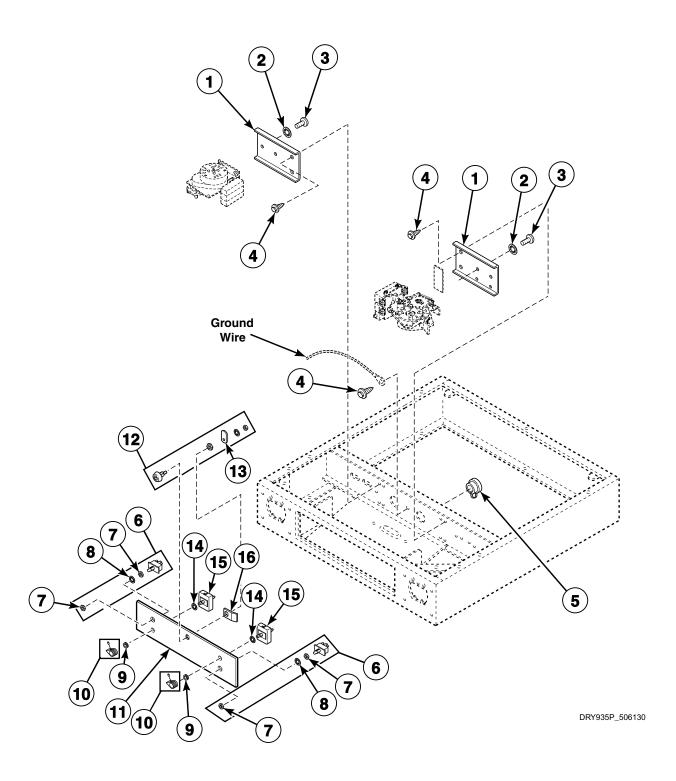


Coin Drawers, Coin Vaults and Control Cabinet Models RE5130, RE5132, RG5190, RG5192, SE1120-1500, SE5130 and SG5190



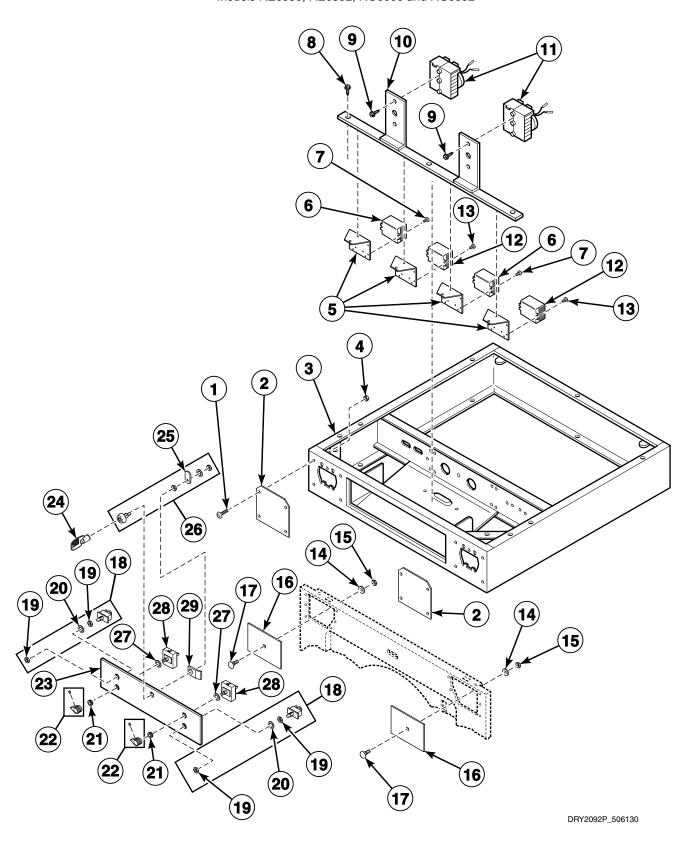
Control Panel and Controls

Models RE5130, RE5132, RG5190, RG5192, SE1120-1500, SE5130 and SG5190



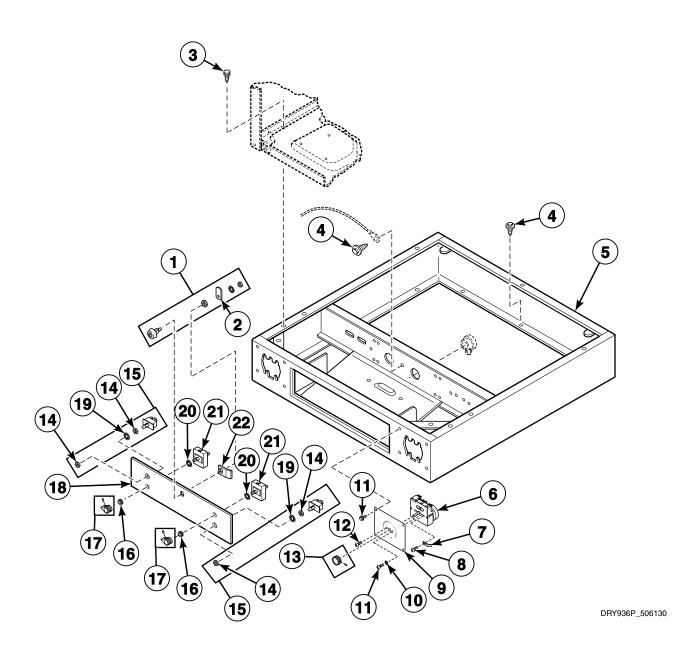
Control Panel and Cabinet

Models RE6330, RE6332, RG6390 and RG6392



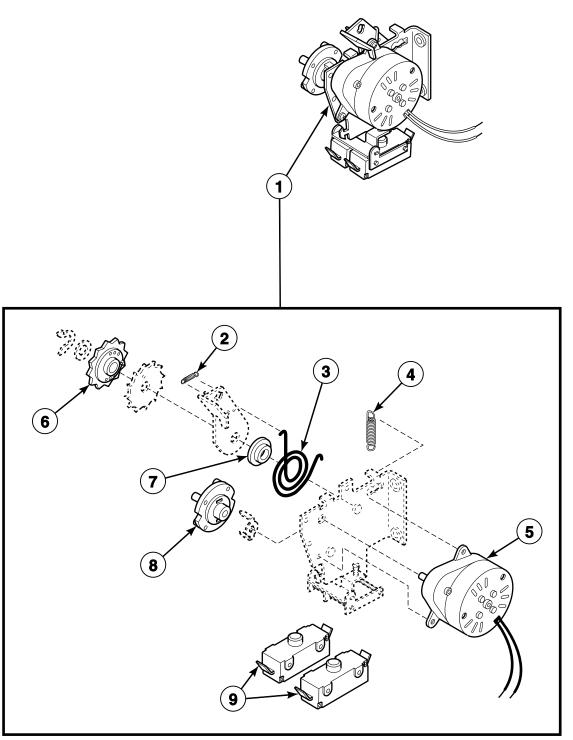
Control Cabinet Timer, Plate and Knob

Models EE5010, EE5010-1500, EE5010-3000, EG5020, EG5020-3000, RE5230, RE5232, RE6232, RG5290, RG5292 and RG6292



2 Switch Accumulator

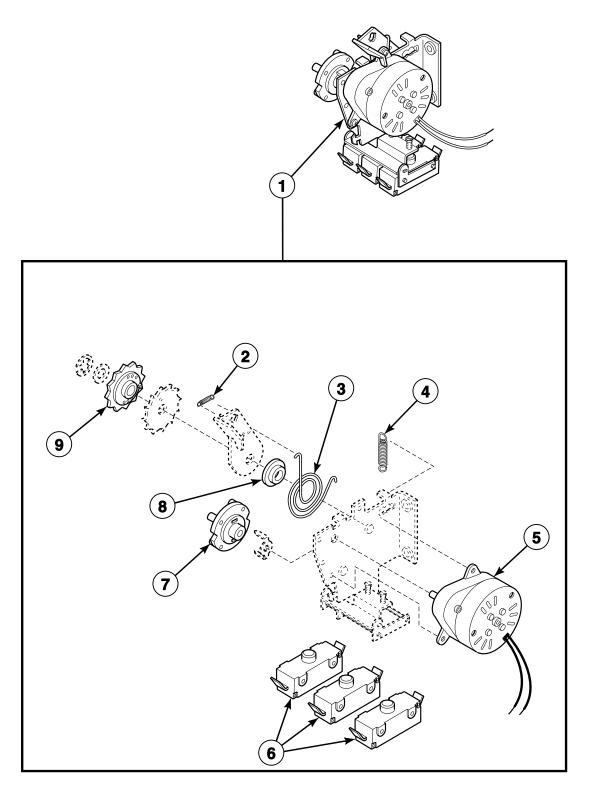
All Models Except EE5510, EE5510-1500 and EG5520 Models Starting Serial No. S1S078781



D003P_506130

3 Switch Accumulator without Audit

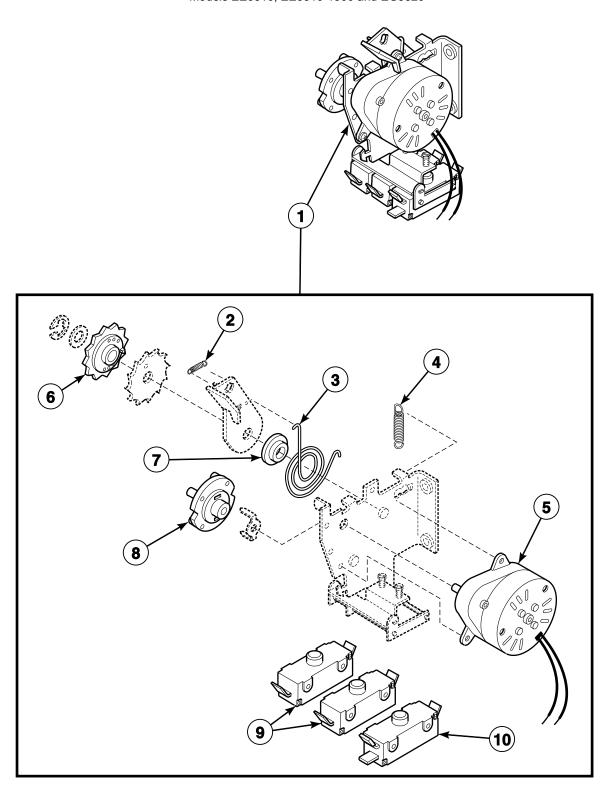
All Models Except EE5510, EE5510-1500 and EG5520 Models Through Serial No. S1S078780



DRY1976P_506130

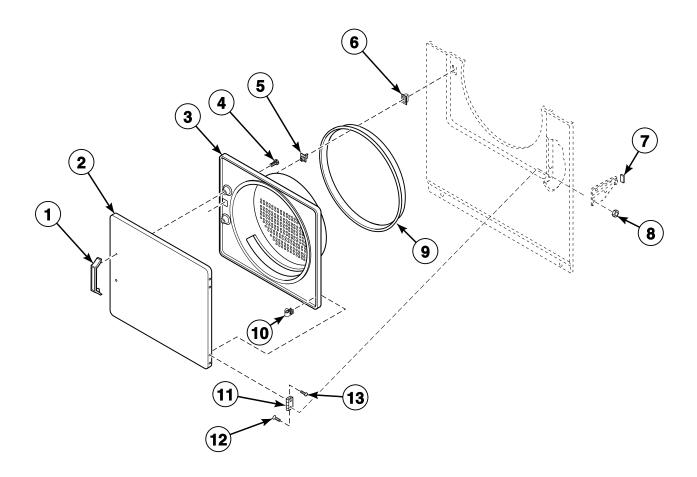
3 Switch Accumulator with Audit

Models EE5510, EE5510-1500 and EG5520



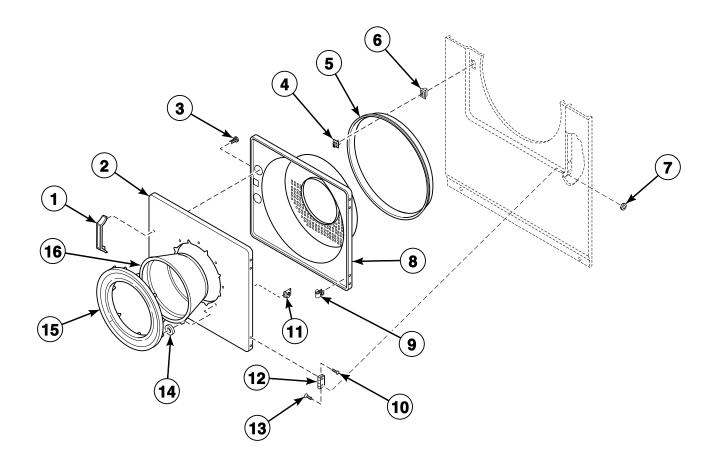
DRY937P_506130

Loading Door without Window



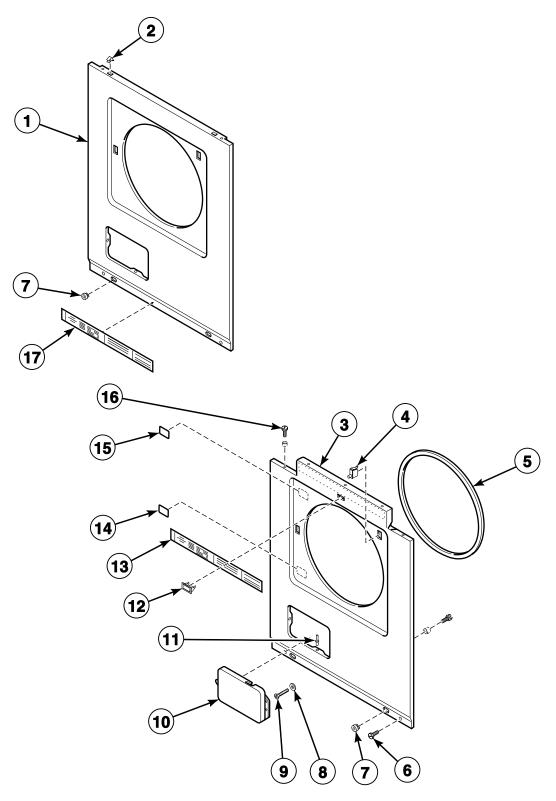
DRY921P_506130

Loading Door with Window



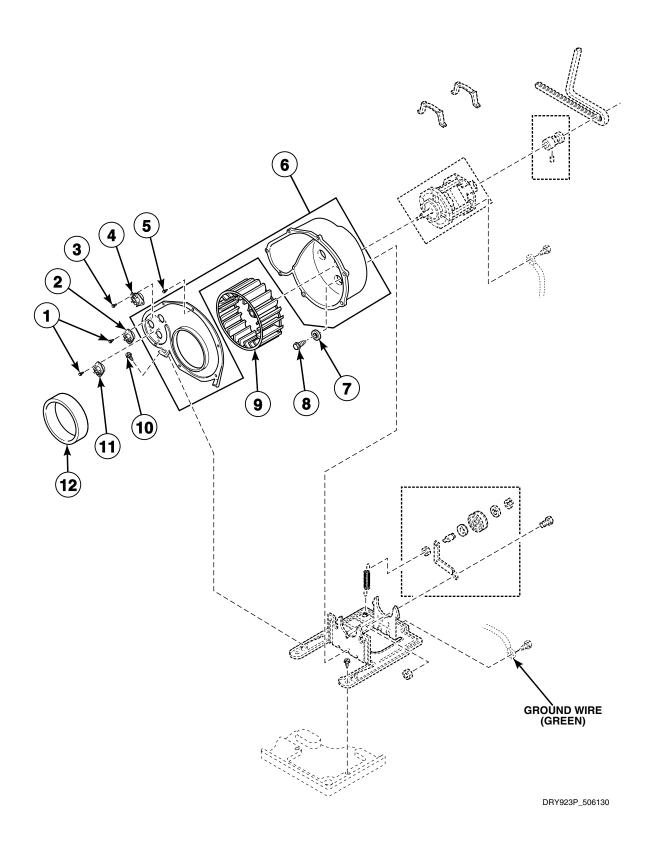
DRY938P_506130

Front Panels

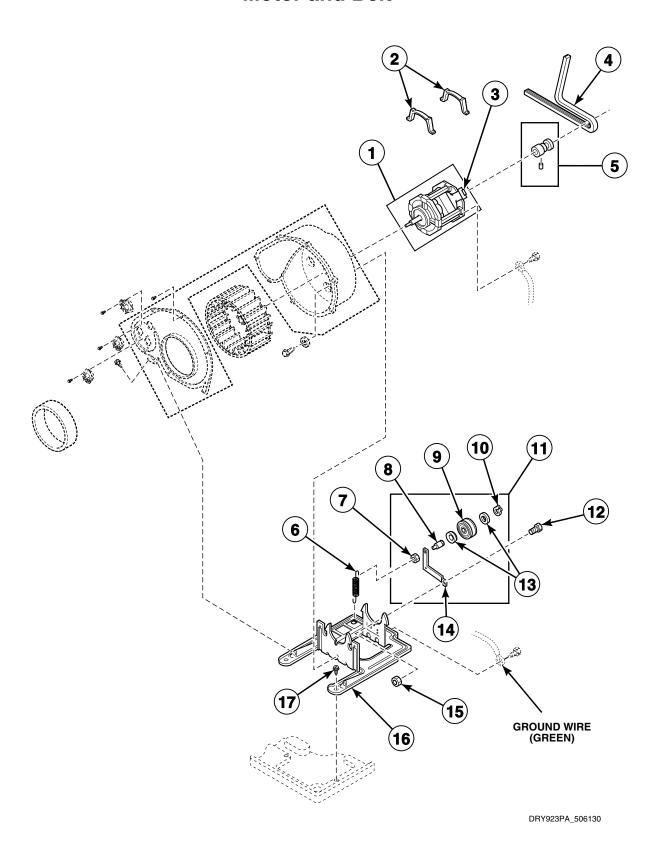


DRY939P_506130

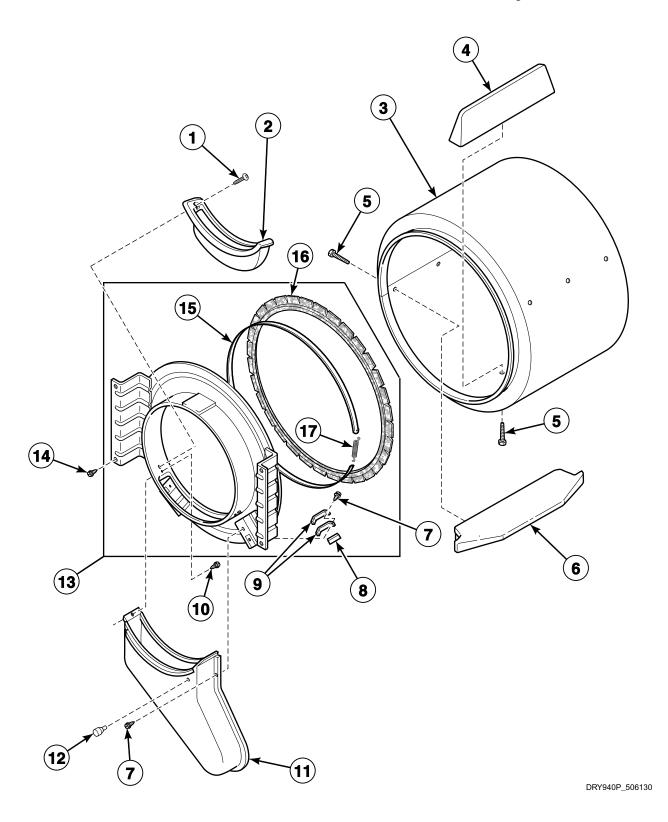
Blower Fan and Thermostats



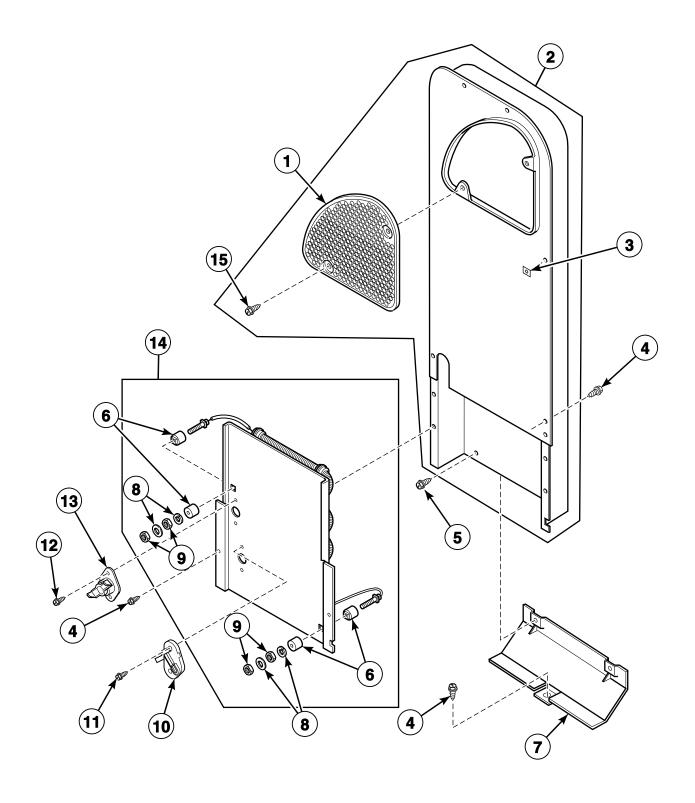
Motor and Belt



Front Bulkhead, Air Duct, Felt Seal and Cylinder

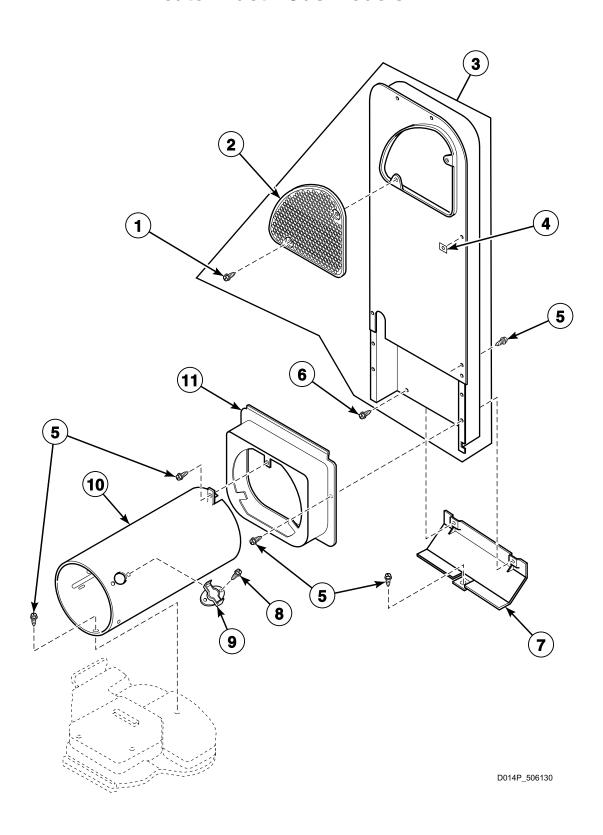


Heater Duct - Electric Models

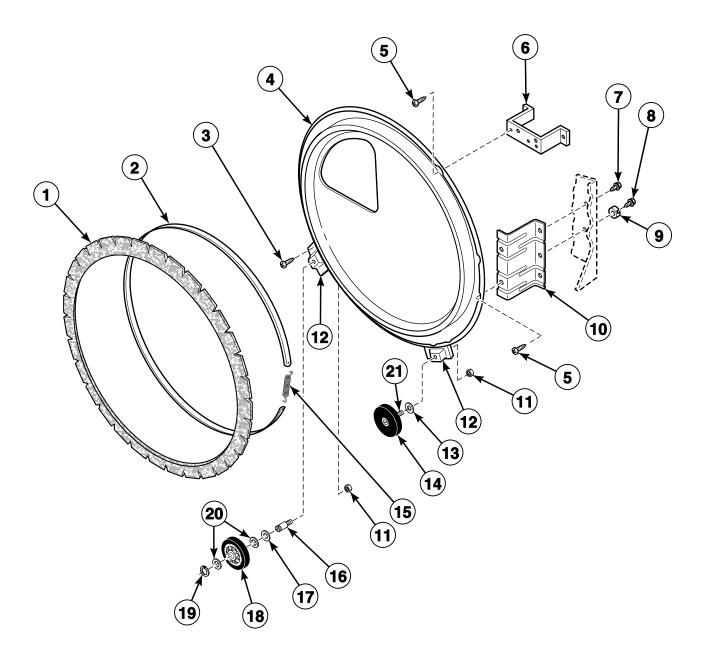


DRY1203P_506130

Heater Duct - Gas Models



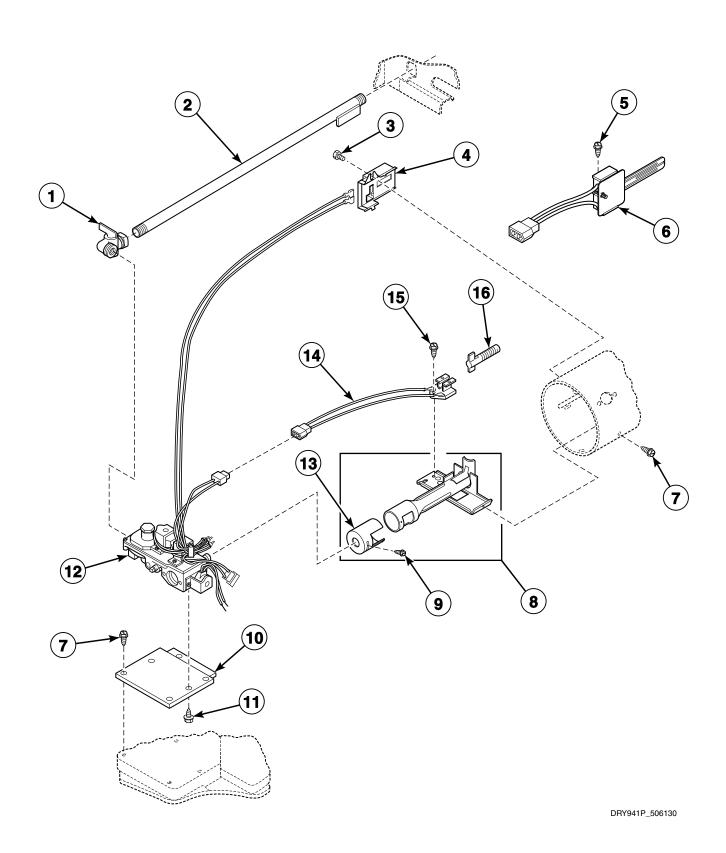
Rear Bulkhead, Felt Seal and Cylinder Roller



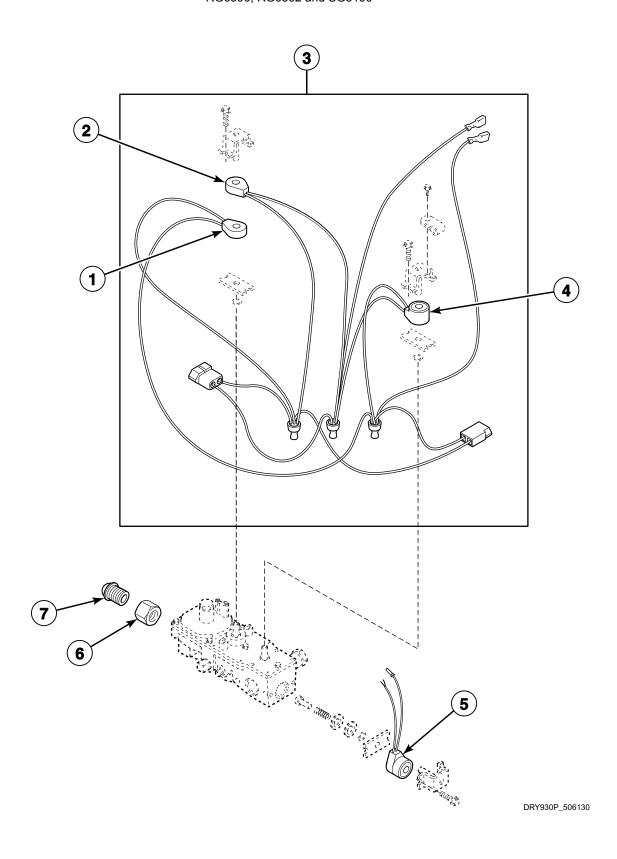
DRY926P_506130

Gas Valve, Igniter and Gas Conversion Kits

Models RG5190, RG5192, RG5290, RG5292, RG6190, RG6192, RG6192-3000, RG6292, RG6390, RG6392 and SG5190

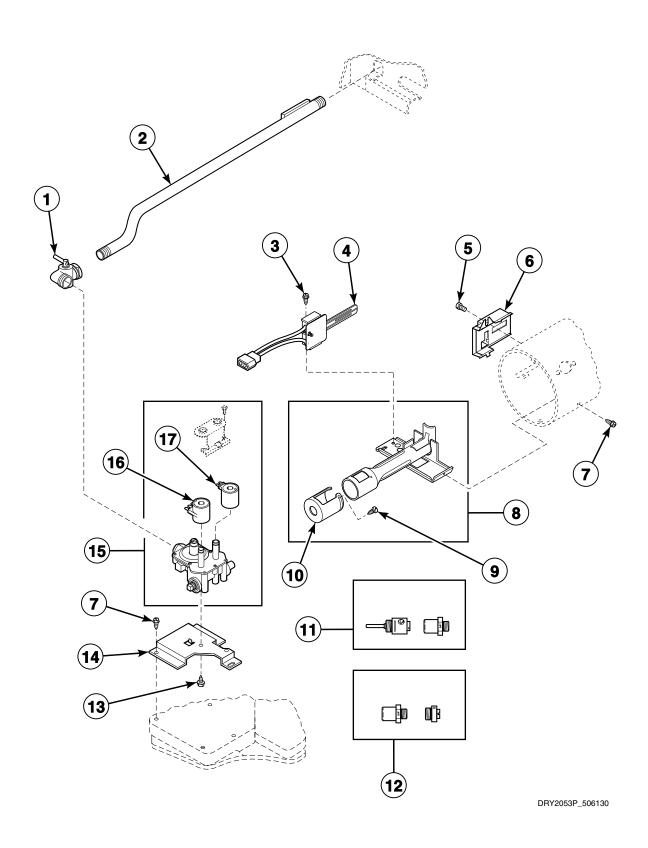


56279 Gas Valve AssemblyModels RG5190, RG5192, RG5290, RG5292, RG6190, RG6192, RG6192-3000, RG6292, RG6390, RG6392 and SG5190



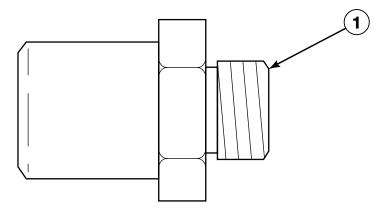
Gas Valve

Models EG5020, EG5020-3000, EG5120, EG5120-3000, EG5121, EG5121-3000, EG5121-3058, EG5520, ZG5121-1102 and ZG5121-3058



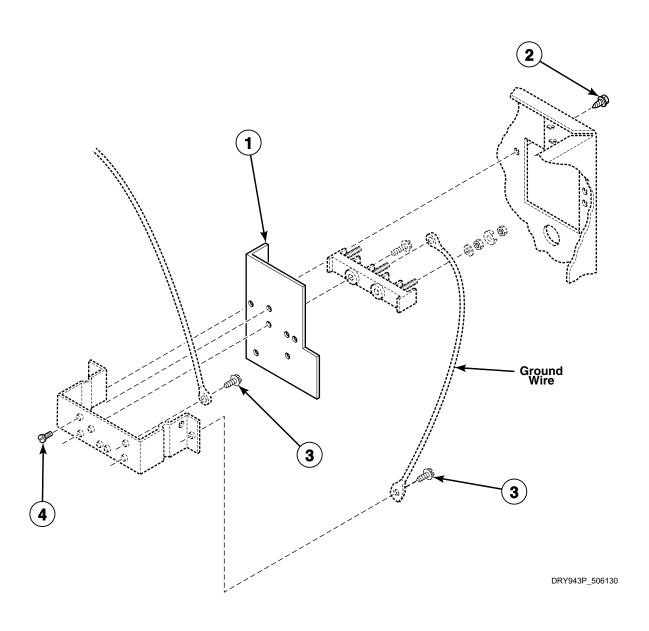
Burner Orifice Spuds - For Higher Elevations Models EG5020, EG5020-3000, EG5120, EG5120-3000, EG5121, EG5121-3000,

EG5121-3058, EG5520, ZG5121-1102 and ZG5121-3058

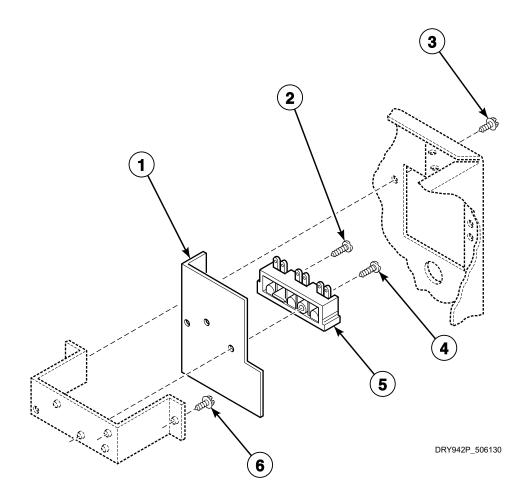


DRY2266P_506130

Terminal Block - Models Through Serial No. S6270865XG



Terminal Block - Models Starting Serial No. S6270866XG



Exhaust Duct and Cabinet Base

